



SINGLE-ROOM ENERGY RECOVERY VENTILATORS



TwinFresh Expert is a new series of single-room energy recovery ventilators

TwinFresh Expert is the most state-of-the-art and efficient solution for a comfortable indoor climate and required air exchange in renovated premises, brand new recently inhabited houses or reconstructed apartments.

TwinFresh Expert RW1-50 features

- Controlled by Android or iOS smartphone through the cloud server from any part of the world.
- Wi-Fi communication between several ventilators for coordinated operation.
- ▶ Efficient supply and extract single-room ventilation up to 50 m³/h.
- ► High-tech ceramic energy regenerator with max. heat recovery efficiency of 97 %.
- Reversible EC motors with low energy demand of 4.45 W and safe voltage of 12 V.
- Integrated automation.
- ▶ Silent operation 21 dB(A) @ 1 m.
- Easy mounting and servicing.
- Filters with total filtration class G3 (optionally F8) provide air cleaning.
- ▶ Rated for continuous operation.
- Frost- and condensate-free.

Ceramic energy regenerator



The high-tech ceramic regenerator with heat recovery efficiency up to 97 % is used for heating of supply air by means of the extract air heat recovery. Due to its honeycomb structure, the unique heat exchanger has larger air contact area and excellent heat conducting

and accumulating properties. The ceramic regenerator has a special anti-bacterial treatment to prevent bacteria generation inside of it. The antibacterial treatment is rated for 10 year operation.

One of the best heat recovery efficiency on the market due to innovative hexagonal structure of the heat exchanger cells.





The specially designed front panel can be closed manually to ensure 100% air tightness and protection against wind.



Easy maintenance.
The indoor unit is opened
by pressing the latches on
both sides.



Integrated air shutters prevent air back drafting.



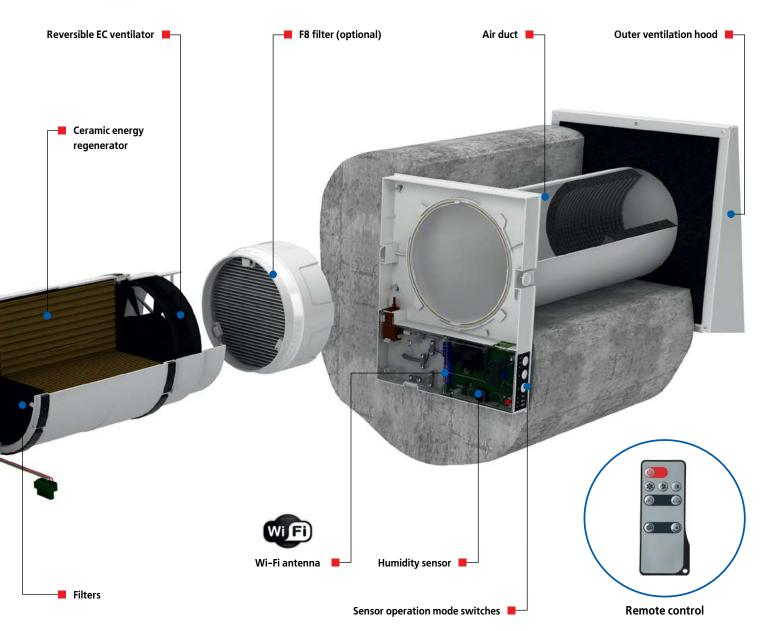






Reversible EC motor

Air is supplied or extracted by a reversible axial fan with EC motor. Due to EC technology the fan has outstanding low energy demand. The fan is powered by safe voltage 12 V. The motor has integrated overheating protection and ball bearings for long service life.



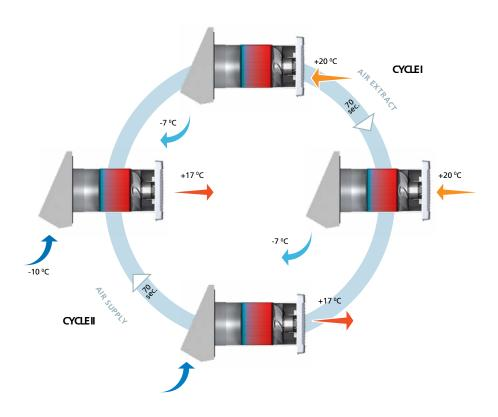
Air filters

Two built-in filters with the total filtration class G3 are used for supply and extract air filtration. The filters ensure fresh air cleaning of dust and insects and prevent the ventilator parts from contamination. The filters have antibacterial treatment. The filters are cleaned either with a vacuum cleaner or flushed with water with no harm to the antibacterial treatment. F8 filter is available as an option; being installed it reduces the maximum airflow down to 40 m³/h. Air purification with optional F8 filter PM 2.5 99%.

TwinFresh ventilator functioning

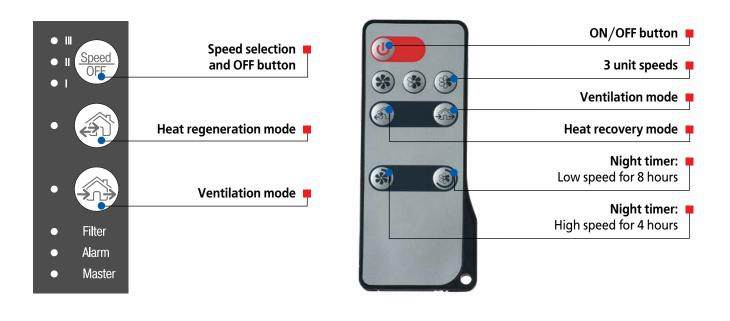
The ventilator is designed both for reversible mode with energy regeneration and supply or extract mode with no regeneration.

- ▶ CYCLE I. Warm stale air is extracted from the premise, flows through the ceramic regenerator and transfers up to 97% of the accumulated heat and moisture to it. As the ceramic regenerator gets warmed up, the ventilator switches to the supply mode.
- **CYCLE II.** Clean cold intake air flows through the regenerator and absorbs accumulated heat and humidity. In 70 seconds, after cooling of the ceramic regenerator, the ventilator is switched to the extract air mode and a new cycle starts.



Control

Operation modes are controlled by means of sensor control panel located on the ventilator casing or the remote control.





Control

The ventilators can be connected by Wi-Fi for synchronized operation.







Regular units in a bedroom and living room







Google play

Special app is available at Google Play market and App Store operation.



App Store







The **TwinFresh Expert RW1-50** ventilator can be connected to a laptop for advanced settings:

- Master or slave.
- ▶ Supply or exhaust operation in ventilation mode.
- Connection through a Wi-Fi router or directly to a smartphone.

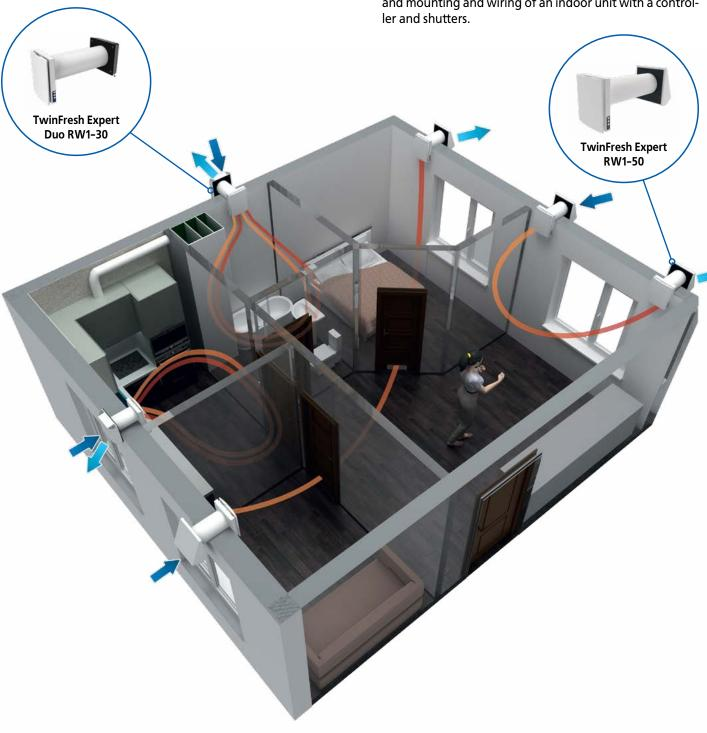
Mounting

The ventilator is designed for through-the-wall installation inside a prepared hole in an outer wall of the building.

The best ventilation solution is pairwise installation of reverse phase connected ventilators. Some units ensure supply of fresh air to the room and the other units extract air from the premise. This way the most efficient balanced ventilation is arranged.

In case of brand new construction, the ventilators are mounted in two stages:

- 1. Pre-installation at the stage of the indoor finishing and outer decorative wall finishing. It includes installation of an air duct, an outer ventilation hood and cable installation.
- 2. Final mounting before commissioning of a house. It includes installation of a regenerator with a fan and filters and mounting and wiring of an indoor unit with a controller and shutters.

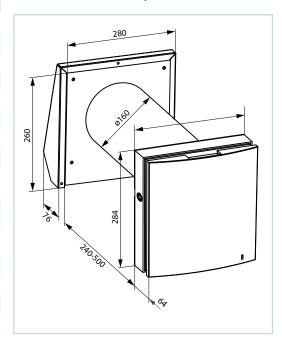


Technical data

Model	TwinFresh Expert RW1-50					
Speed	1	2	3			
Supply voltage, 50/60 Hz [V]	1~100-240					
Power [W]	4.45	4.45 5.08				
Max. current consumption [A]	0.035	0.040	0.059			
Air flow in ventilation mode [m³/h]	15	30	50			
Air flow in heat recovery mode [m³/h]	8	15	25			
RPM [min ⁻¹]	800	1300	1900			
SFP [W/I/s]	2.14	1.22	1.02			
Sound pressure level at 1 m distance [dB(A)]	20	27	30			
Sound pressure level at 3 m distance [dB(A)]	11	18	21			
Outdoor sound pressure attenuation [dB(A)]	42					
Transported air temperature [°C]	from -15 up to +50					
Regenerating efficiency [%]	97	90	82			
Regenerator type	Ceramic					
Ingress Protection	IP 24					

Overall dimensions [mm]

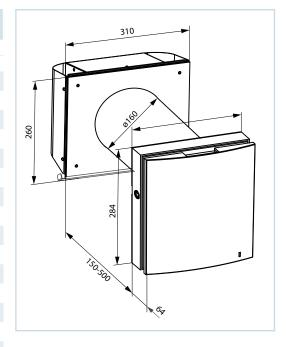
TwinFresh Expert RW1-50



Energy Labeling & Ecodesign

Model	TwinFresh Expert RW1-50							
Specific energy	Cold Average			age	Warm			
consumption (SEC), kWh/(m².a)	-86.5	A+	-41.8	Α	-16.2	Е		
Type of ventilation unit	Bidirectional							
Type of drive installed	Variable speed							
Type of heat recovery system	Regenerative							
Thermal efficiency of heat recovery, %	90%							
Maximum flow rate, m ³ /h	25							
Electric power input, W	7.1							
Sound power level, dB(A)	38							
Reference flow rate, m ³ /s	0.004							
Reference pressure difference, Pa	0							
Specific power input (SPI), W/(m³/h)	0.339							
Control typology	Local demand control							
Maximum internal leakage rates, %	0							
Maximum external leakage rates, %	0							
Mixing rate of bidirectional units, %	1							
Airflow sensitivity at +20 Pa and -20 Pa	0.40							
The indoor/outdoor air tightness, m³/h	0.5							
The annual electricity consumption (AEC), kWh electricity/a	Col	ld	Aver	age	War	m		
	19	7	19	7	19	7		
The annual heating saved (AHS), kWh primary energy/a	Col	-	Aver	•	War			
	914	11	46	73	211	13		

TwinFresh Expert RW1-50-2











MVVM 162 05 Outer ventilation hood for installation from indoor



RC TwinFresh Expert RA-50 Remote contol



EH-2 grey 160 Grey painted stainless steel outer hood for thin walls



NP 160 white Set for corner mounting




NP 160 chrome Set for corner mounting



EH-2 chrome 160 Brushed stainless steel outer hood for thin walls



T TwinFresh
Expert R-50
Cardboard template
for installation
of the inner block



EH white 160 White painted aluminium outer hood




EH-14 160 White plastic outer hood



SF TwinFresh Expert R-50 F8 F8 filter (1 pcs.)




EH chrome 160 Brushed stainless steel outer hood



EH-14 chrome 160 Brushed stainless steel outer hood



SF TwinFresh Expert R-50 G3 G3 filter kit (2 pcs.)



Duct 160-500
500 mm long duct
with a foamed
polysterene plug
Duct 160-700
700 mm long duct
with a foamed
polysterene plug



TwinFresh Expert RW-50 completion kit

- Inner block
- Cartridge with energy regenerator, fan and two filters
- Sound insulating material
- Remote control



CO₂-1 CO₂ sensor



VENTS reserves the rights to modify any of its products' features, designs, components and specifications at any time and without notice to maintain the development and quality of manufactured goods.

11/2017











